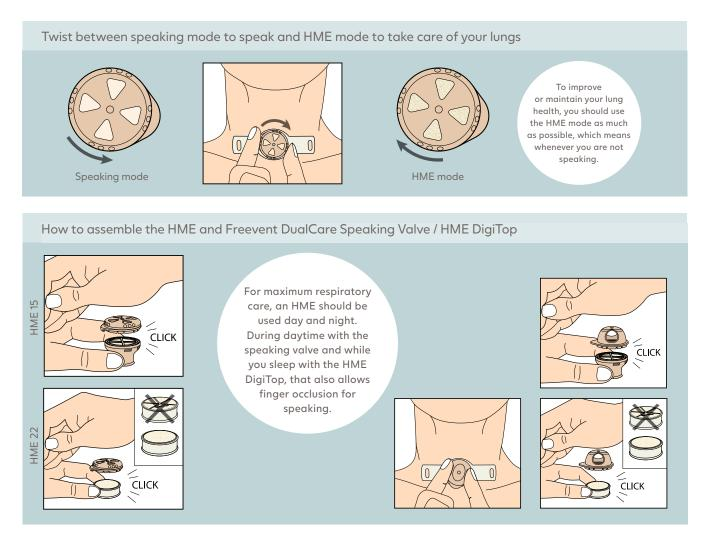
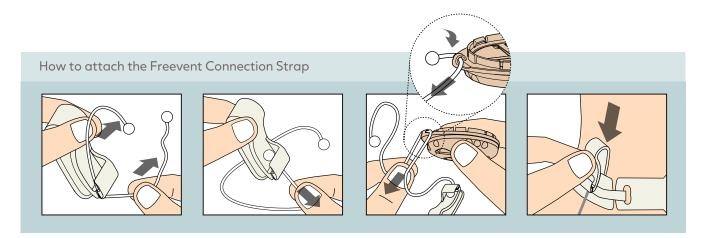
## **FREEVENT**<sup>®</sup>DualCare<sup>™</sup>



## Combining a speaking valve with the strengths of an HME - with a simple twist






How to clean the Freevent DualCare Speaking Valve





10 min







15 sec

## DO NOT:

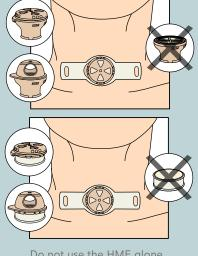




DO NOT bathe or swim with the device. This could cause water to enter the airways.

Please note: Freevent DualCare Speaking Valve can only to be used with tracheostomy tubes if you have free passage for air through the upper airways.

Always read the Instructions for use before starting to use any of the products. For more information about the Freevent assortment and Instructions for use, please visit www.atosmedical.com.



Do not use the HME alone, because it can be difficult to remove.

